

User guide

How to activate the LuxTrust Mobile app with your Token



### **User guide contents**

1

#### What's LuxTrust Mobile app?

Find out the app's main features & benefits

2

#### How to activate LuxTrust Mobile app

A step-by-step guide to activate the app with the help of your LuxTrust Token

3

#### Need help?

Discover the most frequently asked questions and their answers



### Discover the LuxTrust Mobile app

- The LuxTrust Mobile app is the mobile extension of your LuxTrust digital identity and the digital equivalent of your physical device (Token or Scan).
- \_\_It allows you to access our partner websites (banks, e-government, <u>Guichet.lu</u> etc.), confirm online financial transactions and purchases, even sign documents electronically from your smartphone.





### What are LuxTrust Mobile app's main benefits?

#### PRACTICAL

Secure your sensitive information or validate transactions on your smartphone without carrying around your Token or Scan.

#### **SIMPLER**

Confirm online transactions using your biometrics (TouchID, FaceID etc.).

#### BETTER PROTECTION •

The app replaces the use of an OTP with an automatic digital process. It also provides additional protection against phishing attacks.



#### TRANSPARENCY

In the app, you can double check the details of your current transaction before validation.

#### SECURE

LuxTrust uses state-of-the-art and audited intrinsic security mechanisms to secure the LuxTrust Mobile app.

#### EASY TO USE

View your certificate data, manage security features (PIN code modification, biometrics activation and geolocation) and access support contact information directly from your smartphone.



# How to activate the LuxTrust Mobile app



# Install the LuxTrust Mobile app from your app store

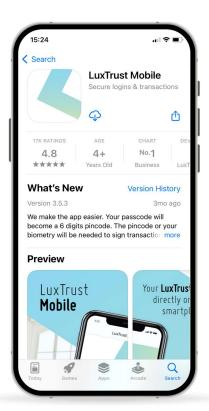
\_\_If you already have a **LuxTrust Token**, scan the OR code to download the LuxTrust Mobile app from your **App Store** or **Google Play**.















# Start the activation of your LuxTrust Mobile app

- \_\_Open your LuxTrust Mobile app on your smartphone.
- \_\_Since you already are a LuxTrust user and you have a LuxTrust Token, tap on **Login** on the Welcome screen.



# 3

## Log in using your LuxTrust credentials

\_\_Enter your LuxTrust **User ID** and **password.** 

You will find your User ID in the SMS or letter you received after ordering your Token. They are the same as the User ID and password you are using when authenticating with your Token.

\_\_Tap on **Next** to continue.

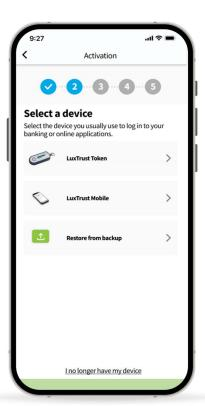






## Select your preferred authentication device

On this new screen, select the device you usually use to connect to your banking or online applications, in this case the **LuxTrust Token**.





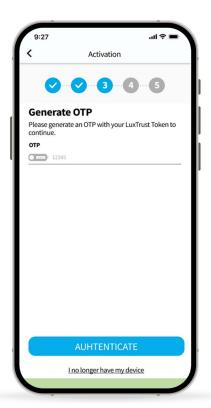


## Authenticate using the LuxTrust Token

\_\_Enter the **OTP** (One Time Password) generated by your Token.

The OTP (One Time Password) is a 6 digit code that appears on the LCD screen when pressing the button of your Token.

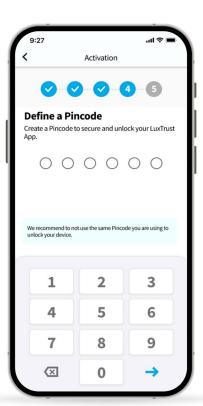
\_\_Tap on Authenticate.





### **Define a PIN code**

- \_\_Define a **PIN code** (of 6 digits) to secure the access to your LuxTrust Mobile app. It will help you unlock the app or confirm transactions.
- LuxTrust recommends to use a different PIN than the one you use to unlock your smartphone.





# **Choose a name for your smartphone**

- Define a **name for your device** that you can remember. It will help you in case you need to replace this device or suspend access to the app.
- \_\_Tap on **Next** to continue.





# Wait for an SMS from LuxTrust to complete the activation

- LuxTrust will now send you **an SMS** containing a **link** to finalise the activation. It can take up to 20 minutes to receive it. In the meantime, you can exit the app.
- \_\_When you receive the SMS, click on the link. The LuxTrust Mobile app will open automatically.
- \_\_Please, **do not share this SMS with anyone**. LuxTrust will never ask you to share your credentials by clicking on this link.





## LuxTrust Mobile app is successfully activated

- \_On this screen, you can check your certificate details.
- \_\_Tap on **Finish** to finalise the activation and start using your LuxTrust Mobile app.



### Need help?

### Frequently asked questions

- **Can I install the LuxTrust Mobile app on a second phone?**Yes, you can install the app on a second device (smartphone or tablet).
- You can use your LuxTrust Mobile app for online shopping?

  You can use your LuxTrust Mobile app for all your online purchases (through 3D Secure). To choose this option, you just have to go on the 3D Secure website or your e-banking.
- Do I still have to keep my Token if I activated my LuxTrust Mobile app?

We advise you to keep your LuxTrust Token safe. It may serve as a backup solution in case your phone gets lost or stolen.

### Frequently asked questions

What if I did not receive my verification SMS to complete the activation?

Please contact our Customer Service Desk **at +(352) 24 550 550** (Monday to Friday from 8am to 6pm) or by email at **questions@luxtrust.lu** in order to update your client profile and complete the activation.

What are the technical requirements to use the LuxTrust Mobile app?

The LuxTrust Mobile app is compatible with **iOS 12 (or newer)** or **Android 6 (or newer).** For security reasons, LuxTrust does not accept rooted or jailbroken devices.





# Thank you.

LuxTrust
Luxembourg | France | Belgium

Support & Helpdesk +352 24 550 550 questions@luxtrust.lu